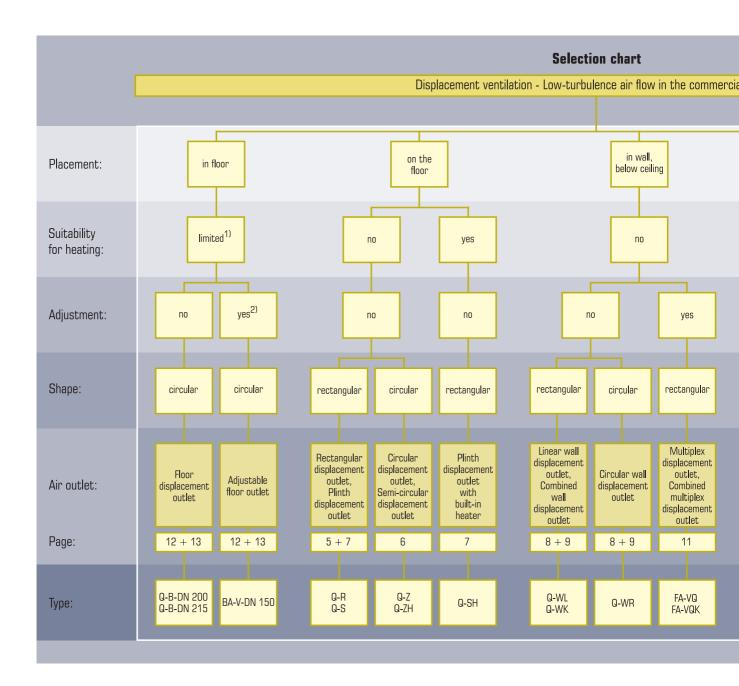
Krang

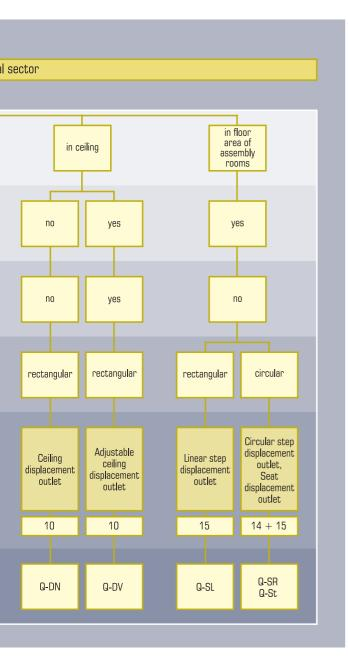


# **Displacement air outlets**

Low-turbulence air flow in the commercial sector

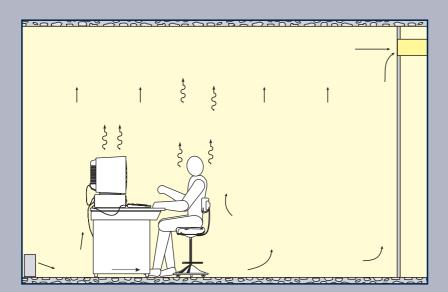
# Displacement ventilation -Low-turbulence air flow in the commercial sector






 $^{1)}$  With sufficient covering area  $\leq 5~m^2/air$  outlet  $^{2)}$  Adjustment of discharge pattern:

low-turbulence displacement flow or turbulent mixing air flow



Supply air discharge at floor level

#### Supply air discharge in upper wall or ceiling area



KRANTZ KOMPONENTEN provides a broad range of displacement air outlets for commercial applications.

In displacement ventilation, supply air is discharged into the room at low momentum and low turbulence. Since the supply air is colder than the indoor air, it first spreads extensively over the floor. Due to buoyancy forces generated by occupants, electric equipment, solar gain, etc., it then moves gradually upwards and displaces the warmer stale indoor air to the ceiling area where it is extracted. The fresh air is thus supplied directly to the occupants; this ensures a high air quality in the occupied zone.

KRANTZ KOMPONENTEN displacement outlets are available in different geometric shapes, for installation in or on the floor, in walls, or in ceilings. They are used in a variety of environments ranging from offices, meeting rooms, foyers and restaurants, to large assembly rooms such as theatres, lecture halls, and convention centres.

Displacement air outlets are basically designed for cooling, i.e. where supply air is colder than indoor air. Yet some displacement outlet models from KRANTZ KOMPONENTEN can also be used for heating.

### **Rectangular displacement outlet** Type Q-R

The air outlet is installed on the floor in front of a wall, parapet or pillar, or free-standing, or it is built into furniture available in the space. Several outlets may be arranged in a row side by side.

The supply air is discharged horizontally from the perforated frontal plate and flows into the room at very low velocity, at about 10 to 30 cm above the floor.

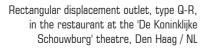
In rooms of very large depth, additional outlets can be installed at the opposite wall as well as at parapets or pillars.

#### Features:

- Placement on floor, in front of a wall, parapet or pillar, or free-standing
- Outlets arranged singly or in a row side by side
- Even, horizontal, low-turbulence supply air flow
- Easy to integrate into furniture
- Connection from the top or bottom

Volume flow rate:	up to 445 l/s up to 1 600 m³/h
Discharge velocity:	$\leq 0.25$ m/s
Coverage zone:	5 – 15 m
Sound power level:	$\leq$ 30 dB(A)
Depth:	150 – 400 mm
Width:	500 – 1 380 mm
Height:	150 – 1 380 mm

#### Technical layout to DS 4021





Rectangular displacement outlet, type Q-R, in the canteen of the publishing house 'Mitteldeutsches Druck- und Verlagshaus' at Halle / D

Rectangular displacement outlet, type Q-R



Air jet pattern of Q-R





### **Circular displacement outlet**, type Q-Z **Semi-circular displacement outlet**, type Q-ZH

The circular displacement outlet is installed free-standing in the room. It is preferably used where air outlets may not be installed in walls or at wall bases, nor in the floor, for architectural reasons or due to room layout.

After even, radial, horizontal discharge through the perforated casing, the supply air flows into the room at very low velocity and at about 10 to 30 cm above the floor.

The semi-circular displacement outlet, type Q-ZH, is designed for installation in front of a wall or pillar.

Semi-circular displacement outlet, type Q-ZH; special design installed in the control room of the Axel Springer printing shop in Essen / D  $\,$ 



### Features:

- Circular outlet free-standing in room; semi-circular outlet to be placed in front of a wall or pillar, or in a room corner
- Even, horizontal, low-turbulence supply air flow
- Connection from the top or bottom, depending on outlet model

40 - 720 l/s <sup>1)</sup> 150 - 2 600 m <sup>3</sup> /h <sup>1)</sup>
$\leq 0.25$ m/s
5 – 15 m
$\leq$ 35 dB(A)
250 – 630 mm
400 – 1 500 mm

<sup>1)</sup> Applies to type Q-Z; for type Q-ZH: 50% less

#### Technical layout to DS 4022

#### Circular displacement outlet, type Q-Z

Semi-circular displacement outlet, type Q-ZH



Air jet pattern of Q-Z





Circular displacement outlet, type Q-Z, at 'Nord-deutsche Landeszentralbank' in Braunschweig / D



### **Plinth displacement outlet** Type Q-S and

type Q-SH with built-in heater

This air outlet is used to supply air in rooms with raised floors. It is fitted directly onto a floor opening at the wall base. Several outlets may be arranged in a row side by side. Type Q-SH includes a heating device and is therefore well suited for room heating.

The supply air flows from the pressurized plenum into the air outlet and through its perforated frontal plate into the room. Type Q-S discharges the supply air horizontally, while type Q-SH discharges the air horizontally and vertically at the same time. In the cooling mode, the vertically discharged air tilts towards the floor and flows deep into the room along with the horizontally discharge velocity is 0.20 m/s.

With type Q-SH, in the heating mode approx. 75% of the supply air is discharged horizontally through the lower outlet segment. The rest of the supply air flows up towards the built-in heater while inducing indoor air from the window area, and moves upwards along the window pane.

If a jet penetration depth of more than 6 m is required, it will be necessary either to install two opposite rows of plinth displacement outlets or to add floor displacement outlets into the raised floor.

#### Features:

- Placement at wall base in rooms with raised floors
- Outlets arranged singly or in a row side by side
- Type Q-SH well suited for room heating
- Horizontal discharge with type Q-S; discharge simultaneously horizontal and vertical with type Q-SH

1				
			V	Y
			~	F
			Y	
1	-	1	2	Ê
		· ji		P
			1 See	
0			32	102

in an office of the 'Metallbank', Frankfurt / D

Туре		Q-S	Q	-SH
Size		_	1	2
Volume flow rate, max.:	l/(s · m) m³/(h · m	28 ) 100	21 75	42 150
Coverage zone:	m	6	6	6
Sound power level:	dB(A)	≤ 35	≤ 30	≤ 35
Depth:	mm	≤ 100	150	200
Length:	mm	475 – 1 600	1 000, 1	250, 1 500
Height:	mm	100 – 150	150	300

#### Technical layout to DS 4008 and DS 4050



Plinth displacement outlet, type Q-S, at 'Kunsthalle Bremen' / D



Plinth displacement outlet, type Q-S



Plinth displacement outlet with built-in heater, type Q-SH



Air jet pattern of Q-S



Air jet pattern of Q-SH (when heating)

### **Wall displacement outlet** Types Q-WL, Q-WR, and Q-WK

This air outlet is installed in the upper section of a room wall (preferably corridor wall) close to the ceiling. The supply air is discharged through the perforated visible surface at low momentum and low turbulence; it first flows along the wall down to the floor, spreads over the entire floor area and then moves upwards from the heat sources to the ceiling where it is exhausted.

The supply air flows around furniture placed against the wall without any disruption of jet pattern and indoor air flow. The return air is removed either above or at the side of the outlet. There are three outlet types available:

- linear wall displacement outlet, type Q-WL,
- 2. circular wall displacement outlet, type Q-WR, and
- combined wall displacement outlet, type Q-WK.

The combined wall displacement outlet includes a segment for return air extraction.

#### Features:

- Installation in a room wall close to the ceiling
- Installation height: 2 to 4 m
- Jet dispersion down the wall, then jet spread over the floor and finally vertical upflow through the occupied zone to the ceiling
- Minimum supply air temperature: 16 °C
- Minimum distance to ceiling: 120 mm
- Outlet connection at the rear

Wall displacement outlet, type Q-WL



Wall displacement outlet, type Q-WR



Wall displacement outlet, type Q-WK










Wall displacement outlet, type Q-WK, in an office at 'Mediapark Hilversum', Hilversum / NL



### Air jet pattern of Q-WL



#### Air jet pattern of Q-WR

Air jet pattern of Q-WK



Туре		Q-WL	Q-WR	Q-WK
Volume flow rate, max.:	l/s m³/h	28 100 <sup>1)</sup>	36 130	28 100 <sup>1)</sup>
Discharge velocity:	m/s	≤ 0.19	≤ 1	≤ 0.19
Coverage zone, approx.:	m	6	6	6
Sound power level:	dB(A)	≤ 33	≤ 34	≤ 32
Depth:	mm	120	94	150
Length:	m	0.6; 0.8; 1.0; 1.2	190; 220; 260 <sup>2)</sup>	0.6; 0.8; 1.0; 1.2
Height:	mm	180	190; 220; 260 <sup>2)</sup>	$\begin{array}{l} 280 \text{ up to } L = 1 \ 000 \\ 310 \text{ with } L = 1 \ 200 \end{array}$

 $^{\mbox{\tiny 1)}}$  Per metre of length

<sup>2)</sup> For this type, diameter in mm

Technical layout to DS 4055



Wall displacement outlet, type Q-WK, in an office

## **Ceiling displacement outlet** Types Q-DN and Q-DV

The ceiling displacement outlet is used for low-turbulence air supply from the ceiling. It is available with rectangular or square perforated air discharge element and can be installed flush with the ceiling or freehanging.

The supply air is discharged at low momentum and low turbulence vertically down to the floor where it spreads out over the entire area; it then moves upwards from the heat sources to the ceiling where it is exhausted.

There are two outlet types available: Q-DN is not adjustable, Q-DV is adjustable. The adjustable type is fitted with an openable/ closable core tube positioned above the air discharge element; this type can therefore also be used for heating. If the supply air is warmer than the indoor air, the core tube is opened via a servomotor or a thermostatic device; this raises the momentum of the supply air jet and lengthens its penetration depth.

Because of the vertical downflow, the ceiling displacement outlet should not be placed above a permanent workplace.

#### Features:

- For low-turbulence air supply from the ceiling
- Discharge height: 2.5 3.5 m
- Vertical supply air downflow
- Adjustable type also suitable for heating; adjustment by hand, servomotor, or thermostatic device
- Installation flush with ceiling or freehanging
- Minimum horizontal distance to workplace: 1.5 m
- Connection to supply air duct at side or on top

#### Ceiling displacement outlet, type Q-DN or Q-DV (same appearance)



Air jet pattern of Q-DN and Q-DV left: cooling mode; right: heating mode (only Q-DV)







Туре	Q-DN	Q-DV
Supply air volume flow rate:	45 – 140 l/s 170 – 500 m³/h	94 – 140 l/s 340 – 500 m³/h
Discharge velocity:	0.15 – 0.45 m/s	0.30 - 0.45 m/s
Temperature difference: supply air – indoor air supply air – return air	–1 K to –6 K –3 K to –8 K	+4 K to –6 K +4 K to –8 K
Height:	375 n	าm
Size: Rectangular model Square model	300 x 1 800 mm 560 x 560 mm	_ 560 x 560 mm

#### Technical layout to DS 4079

## Multiplex displacement outlet Type FA-VQ Combined multiplex displacement outlet Type FA-VQK

#### Multiplex displacement outlet

For installation preferably in room walls allowing for rear connection to the duct system.

This air outlet mainly consists of circular jet bundle elements arranged in one or two rows inside a rectangular perforated plate. Each jet bundle element has 7 thin jet channels with plane discharge angle. The supply air is discharged both by the jet bundle elements and by the plate perforations. The jet bundles have higher momentum and induce the low-turbulence air flowing out of the surrounding plate. The orientation of the jet channels, and hence the air discharge direction, can be altered by rotating the jet bundle elements. The supply air flow can thus be spread to suit personal requirements.

Depending on the discharge direction the supply air spreads out over a more or less large wall area and flows down to the floor to slide across the room in a thin layer; it is then gradually driven up by the buoyancy forces generated by various heat sources in the room, and is finally exhausted by the return air openings in the ceiling. The air flow generated is a typical displacement flow.

#### Features:

- Supply air outlet for installation in the upper section of a room wall
- No minimum spacing to ceiling required; discharge height 2.3 4 m
- Jet spread adjustable by hand
- Jet bundle elements arranged in one or two rows (volume flow rate of 2-row design up to 53 l/(s · m); 190 m<sup>3</sup>/(h · m))
- Minimum supply air temperature: 16 °C
- With connection box for flexible duct connection
- Also usable as return air inlet

,	1 row 2 rows	28  /(s · m); 100 53  /(s · m); 190	
Coverage zone:		â	ipprox. 6 m
Temperature differenc supply air — indoor air supply air — return air	•		1 K to –6 K 3 K to –8 K
Sound power level:			≤ 32 dB(A)
Depth: Length: Height:	1 rov	0.6; 0.8 v: 140 mm; 2 row	100 mm and 1.0 m rs: 260 mm

Technical layout to DS 4099 for both types



Multiplex displacement outlet, type FA-VQ, in a Tchibo coffee shop in Berlin / D



Multiplex displacement outlet, type FA-VQ, 1-row design



Multiplex displacement outlet, type FA-VQ, 2-row design



Combined multiplex displacement outlet, type FA-VQK, with jet bundle elements for supply air in the lower segment



Air jet pattern of FA-VQ

#### **Combined multiplex displacement outlet**

For both supply air and return air. Installation and arrangement same as for Multiplex displacement outlet. The perforated plate is divided into a lower supply air segment and an upper return air segment. The supply air segment is fitted with jet bundle elements and works like the 1-row Multiplex displacement outlet. The return air is exhausted by the upper segment of the perforated plate.

#### Features:

- For both supply air and return air; for installation in the upper section of a room wall
- No minimum spacing to ceiling required; discharge height 2.3 - 4 m
- Same jet pattern as 1-row Multiplex displacement outlet
- Minimum supply air temperature: 16 °C
- With connection box as well as supply air and return air spigots for connection to flexible ducts

Volume flow rate, max.: (for supply air and return air respectively)	28 l/(s · m) 100 m³/(h · m)
Coverage zone:	approx. 6 m
Temperature difference: supply air — indoor air supply air — return air	–1 K to –6 K –3 K to –8 K
Sound power level:	$\leq$ 28 dB(A)
Depth: Length: Height:	100 mm 0.6; 0.8 and 1.0 m 260 mm

## **Floor displacement outlet** Types Q-B and BA-V

The floor displacement outlet is designed for rooms with raised floors and is mainly used in areas where the fresh air is to be supplied directly to the room occupants, e.g. in assembly rooms, offices, etc.

The supply air is discharged at low velocity through specially shaped openings. The shape and position of the openings generate stable radial jets that flow down to the floor due to the Coanda effect; the result is a lowturbulence, horizontal, radial supply air flow at low velocity.

#### Features:

- For rooms with pressurized floor plenums
- Types Q-B-DN 200 and BA-V-DN 150 also available with connection box for connection to duct system
- Supply air jets first inclined upwards, but quickly deflected to horizontal; radial air distribution above floor
- Type Q-B-DN 215 with central recess for insertion of carpeting
- Types Q-B-DN 200 and BA-V-DN 150 with distributor basket optionally fitted with throttle device adjustable from room
- Type BA-V-DN 150 so adjustable that it can operate as a floor displacement outlet or as a floor twist outlet with turbulent vertical upflow



Adjustable floor outlet, type BA-V-DN 150, in a slot machine hall at 'Holland Casino', Utrecht / NL





Figures above: Floor displacement outlet, type Q-B-DN 200, at 'Congress Center Messe Frankfurt', Frankfurt am Main / D




Floor displacement outlet, type Q-B-DN 200, with clamp insert in floor tile






Floor displacement outlet



Adjustable floor outlet, type BA-V-DN 150, in a lecture hall of Amsterdam University, Amsterdam / NL

Adjustable floor outlet, type BA-V-DN 150; outlet element with adjustment disc



Air jet pattern of Q-B and BA-V





Floor displacement outlet, type Q-B-DN 215, in a meeting room at Lotto Rheinland-Pfalz, Koblenz / D

Туре		Q-B-DN 215	Q-B-DN 200	BA-V-DN 150
Volume flow rate, max.:	l∕s m³/h	≤ 14 ≤ 50	≤ 28 ≤ 100	≤ 14 ≤ 50
Air velocity above floor <sup>1)</sup> :	m/s	< 0.15	< 0.15	< 0.15
Coverage zone:	m	4 – 5	4 – 5	4 – 5
Outside diameter:	mm	215	200	150
Height, max.:	mm	65	145 <sup>2)</sup>	125 <sup>2)</sup>

1) At 1 m from air outlet

<sup>2)</sup> With distributor basket

Technical layout to DS 4062, DS 4007, DS 4047

## **Seat displacement outlet** Type Q-St

The seat displacement outlet is used for air distribution in theatres and other assembly rooms. It is designed for connection to a raised floor with pressurized plenum. The seat leg is constructed as a perforated metal cylinder; it houses a distribution unit which evenly distributes the supply air across the cylinder height. The radially discharged air flows at very low, steady velocity and at low height across the floor.

#### Features:

- For rooms with floor plenums and fixed seating
- Air outlet built into seat leg
- Low-turbulence, radial and horizontal air spread over the floor
- Very low sound power level
- Suitable for any seat design

Volume flow rate:	5.5 – 14 l/s 20 – 50 m³/h
Discharge velocity:	$\leq$ 0.16 m/s
Sound power level:	$\leq$ 16 dB(A)
Nominal sizes:	DN 100, DN 127, DN 190
Standard height:	200 mm

#### Technical layout to DS 4028

Seat displacement outlet, type Q-St, in an auditorium at 'Musical Production GmbH', Berlin / D



Air jet pattern of Q-St







Seat displacement outlet, type Q-St, at 'Musical Theater Duisburg', Duisburg / D

### **Step displacement outlet** Types Q-SL and Q-SR

For air distribution in theatres and other assembly rooms with raised floors and seating arranged on steps. The seating can be fixed or removable.

The air outlet is built into the step front and is available in 2 types:

- linear step displacement outlet, type Q-SL, with rectangular frontal plate,
- circular step displacement outlet, type Q-SR, with circular frontal plate.

The linear outlet is variable in length and its height depends on the step height. With curved step fronts, the linear outlets can be arranged in polygons. A built-in jet straightener raises the air jet direction, thus preventing jet constriction and jet acceleration.

The circular step displacement outlet discharges the supply air at low turbulence both axially and radially; this is why the outlet protrudes 8 mm from the step front. The centre distance between 2 circular step displacement outlets is at least 500 mm.

#### Features:

- For rooms with steps and raised floors
- Air outlet built into step front
- Low-turbulence supply air flow close to floor
- Low sound power level



Step displacement outlet, type Q-SL, in the auditorium of the Nordic Embassies, Berlin / D



<sup>1)</sup> With standard height 120 mm

<sup>2)</sup> Other heights

on request

3) For this type,

diameter in mm

Step displacement outlet, type Q-SR, at 'Kölnarena', Cologne / D



Step displacement outlet, type Q-SL, at 'Theater Hof', Hof/Saale / D

Туре	Q-SL	Q-SR		
		DN 80 DN 100		
Volume flow rate:	$\leq$ 21  /(s · m) <sup>1)</sup> $\leq$ 75 m <sup>3</sup> /(h · m) <sup>1)</sup>	$\begin{array}{rl} 10 \ \text{l/s} & 16.5 \ \text{l/s} \\ \leq 35 \ \text{m}^3/\text{h} & \leq 60 \ \text{m}^3/\text{h} \end{array}$		
Discharge velocity:	$\leq$ 0.18 m/s	$\leq 0.7$ m/s		
Sound power level:	$\leq$ 15 dB(A)	$\leq$ 27 dB(A)		
Standard height:	120 mm <sup>2)</sup>	146 mm $^{\rm 3)}$ and 212 mm $^{\rm 3)}$		
Depth:	75 mm	80 mm		
Length:	500, 1 000, 1 200 and 1 500 mm	-		

#### Technical layout to DS 4054





Step displacement outlet top: type Q-SL bottom: type Q-SR





Air jet pattern top: type Q-SL bottom: type Q-SR

King



#### You will find full details of our agencies at www.krantz.de

Sales agents in Germany	Agencies worldv Europe	wide	Africa	America	Asia	Oceania
<b>Krantz GmbH</b> Uersfeld 24, 52072 Aachen, Germany Phone: +49 241 441-1, Fax: +49 241 441-555 info@krantz.de, www.krantz.de	<ul> <li>Austria</li> <li>Belgium</li> <li>Cyprus</li> <li>Denmark</li> <li>Finland</li> <li>France</li> </ul>	<ul> <li>Italy</li> <li>Netherlands</li> <li>Norway</li> <li>Poland</li> <li>Portugal</li> <li>Russia</li> </ul>	• South Africa	<ul><li>Canada</li><li>Mexico</li><li>United States of America</li></ul>	<ul> <li>Bahrain</li> <li>China</li> <li>China - Hong Kong</li> <li>Japan</li> <li>Kuwait</li> </ul>	<ul><li>Australia</li><li>New Zealand</li></ul>
<ul> <li>Aachen</li> <li>Dresden</li> <li>Frankfurt Dreieich</li> <li>Hamburg</li> <li>Munich</li> <li>Stuttgart</li> </ul>	<ul><li>Greece</li><li>Great Britain</li><li>Iceland</li><li>Ireland</li></ul>	<ul><li>Spain</li><li>Switzerland</li><li>Turkey</li></ul>			<ul> <li>Qatar</li> <li>Singapore</li> <li>South Korea</li> <li>Taiwan</li> <li>Thailand</li> <li>United Arab Emirates</li> </ul>	